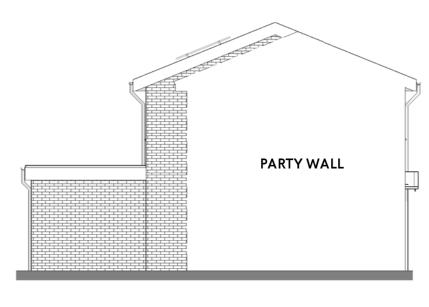


Proposed Elevation - West 1 : 100



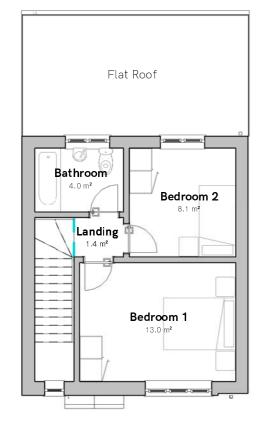




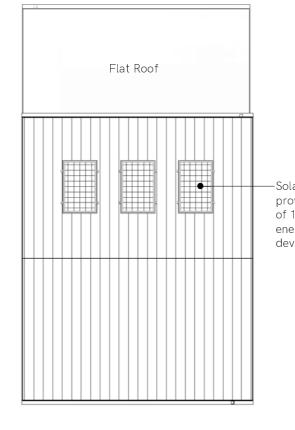
3 Proposed Elevation - East



5 Ground Floor - Proposed 1:100

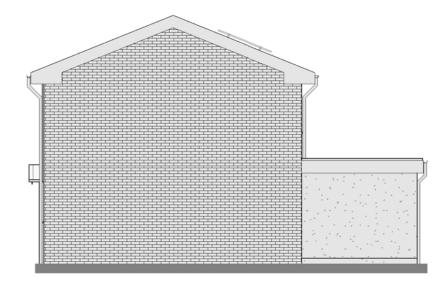






7 Roof Plan - Proposed

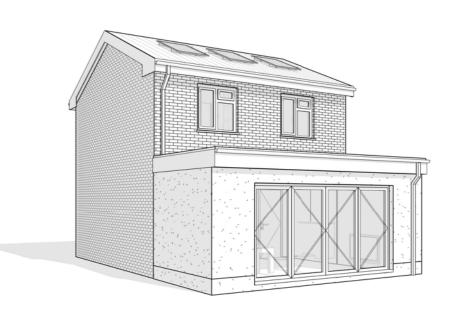








-Solar panels to provide a minimum of 10% renewable energy for the development





General Notes

Please only scale from this drawing using the scale bar where provided,however drawings should not be scaled to obtain critical setting out dimensions. If no scale is provided, refer to stated dimensions only.

Contractors are to check dimensions of all issued drawings and to notify the Architect immediately of any discrepancy.

All illustrated material is copyright. Unless otherwise agreed in writing, all rights to use this document are subject to all Architect's charges. This document may only be used for the express purpose and project for which it has been created and delivered, as notified in writing by the Architect. This document may not be otherwise used or copied. Any unathorised use of this document is at the user's sole risk and without limiting the Architect's rights the user releases and indemnifies the Architect from and against all loss so arising.

All parties must ensure that cross referenced drawings and specifications are checked on a regular basis to ensure that the latest revisions are used.



APPROVAL

AWAITING TOWN PLANNING